
PERFORATED GYPSUM CEILING - Q9



FEATURES & BENEFITS

- 9mm Square perforation Gypsum Ceiling tiles with acoustic back fleece for high acoustic performance
- · Laminated and painted surface finish options are available
- Various edges for modern and aesthetic look
- Ultra-high humidity resistant and sag resistance ensures durability in standard or extreme environmental conditions
- Scrub resistant. Dirt marks are easy to remove
- Durable, Scuff and scratch resistant, for longer life
- Suitable for areas with High Humidity
- Economical and easy to trim and install
- Demountable and designed to be installed on the DONN[®] Brand acoustical ceiling suspensions

APPLICATIONS

- Schools
- Commercial Retails
- Department Stores
- Hotels
- Malls & Residential

TILE AND EDGE DETAILS

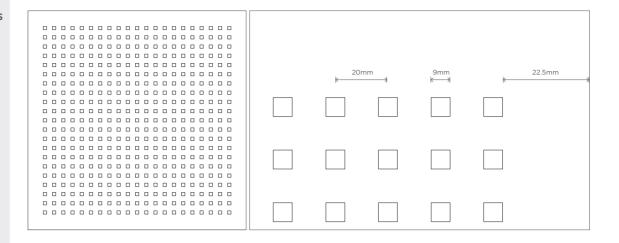


TABLE OF PERFORMANCE

Edge

Item

A Detail Content Fmission SQ GT-PS6609-Q9 600*600*9.5 0.75 88% 7% \$\$\$\$ low 600*600*9.5 84% LG-SP6609-Q9 0.75 7% Low \$\$\$\$ GT-PS662-Q9 600*600*12.5 0.75 88% 7% Low \$\$\$\$ GT-PS622-Q9 600*1200*12.5 \$\$\$\$ 0.75 84% 7% LG-SP662-Q9 600*600*12.5 Low 600*1200*12.5 LG-SP622-Q9 SI 600*600*12.5 0.75 88% 7% \$\$\$\$ GT-PSR662-Q9 Iow GT-PSR622-Q9 600*1200*12.5 LG-SPR662-Q9 600*600*12.5 0.75 84% 7% Low \$\$\$\$ LG-SPR622-Q9 600*1200*12.5 600*600*12.5 0.75 \$\$\$\$ GT-PSRF662-Q9 88% 7% Low GT-PSRF622-Q9 600*1200*12.5 LG-SPRF662-Q9 600*600*12.5 0.75 84% 7% \$\$\$\$ low LG-SPRF622-Q9 600*1200*12.5 DX/DXL SQ Edge

DXT FL Edge

CAC

LR

NRC

GRID PROFILE OPTIONS

SPECIFICATION DETAILS

Materials Classification

Type: XX. Form: N/A Pattern: AG

Substrate and Surface Finish

Laminated: Gypsum substrate laminated with vinvl-faced Painted: with factory-applied

water-based paint Thickness

9.5mm, 12.5mm

Size

DX/DXI

SL Edge

600 x 600mm 600 x 1200mm

Size (mm)

Edge Detail Trim Square, Reveal [SL, FL]

Weight 9.5mm [7 kg/m²],

12.5mm [10 kg/m²]

Noise Reduction Coefficient [NRC] 0.5

Ceiling Attenuation Class [CAC]

Mold Prevention Application as per ASTM D3273 Inherent to Mold/Mildew growth

Humidity Resistance Maximum 95% RH / 40°C

Light Reflectance Coefficient [LR] Laminated: 0.84

DXF FL Edge

Ē

Recycled

voc

Cost

Painted: 0.88

Color

Laminated: White similar to RAL 9016 Painted: Matt White

Surface Burning Characteristics as per ASTM E84

Laminated: Class A. Flame Spread: 20, Smoke development:35 Painted: Class A, Flame Spread: 25,Smoke development:53

Thermal Resistance 12.5mm [R 0.45]

Washability / Scrubbability as per ASTM D4828 & D2486

Exceeds 1000 Wash/Scrub Cycles without surface break or the extent of abrasion


GYPSUM CEILING PERFORATION PATTERNS

Förråd

A N

......

PERFORATED GYPSUM CEILING - R6



•

.

•

. •

600x6	00mm	600x1200mm			
Hole Diameter	6mm	Hole Diameter	6mm		
Pitch	15mm	Pitch	15mm		
Number of Holes	L: 36, W: 36	Number of Holes	L: 76, W: 36		
Clearance	9mm	Clearance	9mm		
Panel Size	594mm	Panel Size	1194mm		
Open Area	10.39%	Open Area	10.91%		
Border	31.5mm	Border	31.5mm		

PERFORATED GYPSUM CEILING - R8-15-20

PERFORATED GTPSUM

600x6	00mm	600x1200mm				
Hole Diameter	8, 15, 20mm	Hole Diameter	8, 15, 20mm			
Pitch	-	Pitch	-			
Number of Holes	R8: 188, R15: 96, R20: 65	Number of Holes	R8: 369, R15: 185, R20: 134			
Clearance	-	Clearance	-			
Panel Size	594mm	Panel Size	1194mm			
Open Area	13.27%	Open Area	13.15%			
Border	20mm	Border	20mm			

PERFORATED GYPSUM CEILING - Q3

	600x6	00mm	600x1200mm				
	Hole Dimension	3mm x 3mm	Hole Dimension	3mm x 3mm			
	Pitch	8.33mm	Pitch	8.33mm			
	Number of Holes	L: 66, W: 66	Number of Holes	L: 138, W: 66			
	Clearance	5.33mm	Clearance	5.33mm			
	Panel Size	594mm	Panel Size	1194mm			
	Open Area	11.11%	Open Area	11.56%			
	Border	24.77mm	Border	24.90mm			

PERFORATED GYPSUM CEILING - Q9

600x	500mm	600x	600x1200mm		
Hole Dimension	9mm x 9mm	Hole Dimension	9mm x 9mm 20mm L: 58, W: 28		
Pitch	20mm	Pitch			
Number of Holes	L: 28, W: 28	Number of Holes			
Clearance	11mm	Clearance	11mm		
Panel Size	594mm	Panel Size	1194mm		
Open Area 14.14%		Open Area	14.57%		
Border	22.50mm	Border	22.50mm		

PERFORATED GYPSUM CEILING - Q12

		00000

600x	500mm	600x	600x1200mm			
Hole Dimension	12mm x 12mm	Hole Dimension	12mm x 12mm			
Pitch	25mm	Pitch	25mm			
Number of Holes	L: 21, W: 21	Number of Holes	L: 45, W: 21			
Clearance	13mm	Clearance	13mm			
Panel Size	594mm	Panel Size	1194mm			
Open Area	14.14%	Open Area	15.07%			
Border	41mm	Border	41mm			